Apiam Animal Health H1 FY24 results presentation

23 February 2024





H1 FY24 Highlights



Solid and resilient revenue growth (+11.4% vs PCP)



Focus on optimising clinic performance & leveraging synergies from acquisitions driving results



Earnings margins significantly improved in H1 FY24



Strong cash flow generation to be applied to organic growth initiatives, effective debt management and resumption of dividend

80 Veterinary clinics

79.5%

Dairy & mixed clinic revenue contribution¹

86%

Clinics with 50%+ pet revenue²



Notes:

1 Based on H1FY24 reported segment revenues

2 Excluding 100% equine dedicated clinics

H1 FY24 RESULTS SNAPSHOT





↑<u>11.4% vs H1 FY23</u>

NPATA (underlying)^{1,2}

\$4.6M 19.9% vs H1 FY23 GROSS PROFIT **\$70.9M** 15.5% vs H1 FY23

> CASH FLOW – CONVERSION³

99.6% 103.7% in H1 FY23

EBITA (underlying)¹ \$9.2M 1 32.7% vs H1 FY23

> INTERIM DIVIDEND

1.0 cent per share

Notes:

- 1. Underlying earnings are non-IFRS measures and exclude one-off acquisition, integration & restructuring costs (tax effected where applicable at NPAT level)
- 2. Before amortisation (tax effected)
- 3. Cash flow conversion of EBITDA pre AASB 16 adjustments

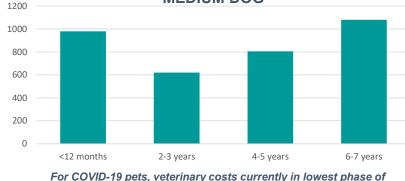


DAIRY & MIXED ANIMAL SEGMENT

H1 FY24 (VS PCP)

Notes:





For COVID-19 pets, veterinary costs currently in lowest phase of the pet life cycle (reflective of phasing of pet insurance premiums)

Dairy & Mixed animal segment trends remain resilient.....

- Resilient LFL growth coming off COVID-related peaks in FY22 / H1 FY23
 - Pet age 2-3 years generally lowest vet spend in pet life cycle
 - Apiam's Best Mates program added 1578 new animals from September 2023 to January 2024 (19.3% growth)
 - Additional organic growth supported by higher standards of care and new greenfield clinics

...with move to a new vet-supported clinic management model delivering encouraging results

- Fostering agile and timely clinic decision making
- Improving margins at clinic-level and across the Group through Standards of Care and Workflow practices
 - Delivering early-stage positive results

1 LFL refers to like-for-like (or ex-acquisition performance) and adjusted to exclude acquisitions executed in FY24 YTD and FY23. Excludes four clinics currently undergoing significant restructure

Vets Choice Elite Insurance Cover. https://vetschoice.guildinsurance.com.au/compare-pet-insurance#compare-vc



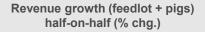
FEEDLOT & PIG VETERINARY SEGMENTS

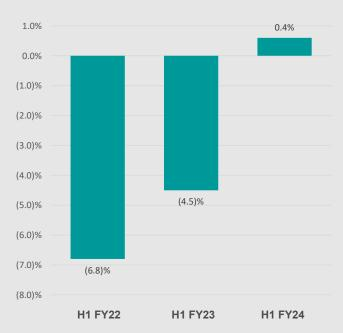
Improved growth as industry conditions strengthen

+0.4% H1 FY24 revenue growth (vs pcp) +11.8% H1 FY24 gross profit growth (vs pcp)




- Improved underlying industry conditions in H1 FY24
- Revenues in beef feedlot have strengthened (vs pcp) since September 2023
- Strategy to focus on higher-value veterinary services delivering profit growth across both segments
- Focus on bringing new vaccine and unique pharmacological products to market in these segments





H1 FY24 financial summary



H1 FY24 P&L SUMMARY

Profit growth and operating expense leverage

	\$m	H1 FY24A	H1 FY23A	Variance	%
	Total revenue	104.4	93.7	10.6	11.4%
	Cost of goods sold	(33.4)	(32.3)	(1.1)	3.5%
ing	Gross profit ¹	70.9	61.4	9.5	15.5%
Underlying	Operating expenses	(57.1)	(50.7)	(6.4)	12.6%
Jnd	Underlying EBITDA ²	13.9	10.7	3.1	29.1%
<u>ן</u>	Underlying EBITA ²	9.2	6.9	2.3	32.7%
	Underlying NPATA ^{2,3}	4.6	3.9	0.8	19.9%
	Amortisation (post tax)	(0.8)	(0.7)	(0.1)	14.0%
	One-off expenses (post tax)	(0.5)	(0.3)	(0.3)	109.4%
	Reported NPAT	3.3	2.9	0.4	13.3%
	Gross margin	68.0%	65.5%		
	Underlying EBITDA margin	13.3%	11.5%		
	Underlying EBITA margin ³	8.8%	7.4%		
	Earnings Per Share (cents)	1.84	1.68	0.16	9.5%

- Revenue +11.4%: resilient across all segments supported by contribution from acquisitions; LFL Group revenue (3.8)% affected by restructured clinics in dairy & mixed segment
- Gross profit +15.5%: gross margin continues to increase (68.0% in H1 FY24), due to focus on higher value products and services across business and business mix
- Operating expenses +12.6%: predominantly due to impact of acquisitions; LFL Group opex (2.0)% despite inflationary environment

Cost savings across business support network (BSN) and dairy & mixed animal segment

- Redundancy & restructuring program completed in June 2023, forecast to save \$2.6M in FY24
- Management continue to work with several clinics to achieve greater efficiencies & meet target margins
- Additional cost savings continue to be realised into H2 FY24
- Underlying EBITA +32.7% due to operating cost leverage
- Underlying NPATA +19.9% strong operating earnings growth despite increase in finance costs (\$2.6M in H1 FY24 vs \$1.5M in H1 FY23)
- **Reported NPAT +13.3%** increase in one-off expenses related to costsaving restructuring & redundancy program implemented across period. Amortisation of customer relationships (\$0.8m)



BALANCE SHEET

Stable and in-line with prior period. Reflective of strong cash conversion and settlement of acquisitions

\$m	31 Dec 2023A	30 Jun 2023A
Cash	2.6	3.2
Trade & receivables	15.7	14.0
Inventories	17.4	15.5
Property, plant & equipment	49.5	43.8
Intangibles	168.7	163.6
Other assets	7.5	6.0
TOTAL ASSETS	261.4	246.0
Borrowings	70.3	69.0
Trade & other payables	15.8	12.4
Lease liability	35.4	29.0
Other liabilities	18.6	17.7
TOTAL LIABILITIES	140.0	128.1
NET ASSETS	121.4	117.9

Notes:

 Borrowings include \$3.4M of equipment bank finance (Reported under Lease liability) for purposes of net debt calculation as at 31 Dec 2023 (FY23: \$2.9M)

Key movements:

- Intangibles, PP&E reflective of two acquisitions settled in H1 FY2024
- Working capital well managed with a focus on operating cash flow
- No current exposure to earn-outs

Borrowings & net debt:

- Net debt of \$71.1M vs \$68.7M¹ as at end of FY23 after \$6.3 million cash consideration paid for acquisitions settled in H1 FY2024
- Operating leverage ratio 2.9x vs covenant of 3.5x (net debt/EBITDA)
- While acquisitions continue to be a strategic focus for Apiam, no further acquisitions to be completed in FY24



CASH FLOW

Strong cash conversion in line with Management target of 100%

Statutory cashflows \$m	H1 FY24A	H1 FY23A
Net cash provided by operating activities	8.2	7.4
Acquisition of subsidiary, net of cash	(6.3)	(22.1)
Payments for property, plant and equipment	(2.1)	(2.6)
Payments for Intangible assets	(0.1)	(0.2)
Other	0.1	0.2
Net cash used in investing activities	(8.4)	(24.8)
Net changes in financing	2.4	20.8
Dividends paid to shareholders	0.0	(0.7)
Repayment of lease liabilities	(2.8)	(2.1)
Proceeds from share issue	0.0	0.0
Other	0.0	0.0
Net cash inflow from financing activities	(0.4)	18.0
Net change in cash and cash equivalents	(0.6)	0.6

Cashflow Conversion \$m	H1 FY24A	H1 FY23A
Underlying EBITDA (pre AASB 16 lease adjustment)	11.3	8.7
Net cash inflow from operating activities (less AASB 16 lease reclassification impact)	5.8	5.6
Add back:		
One-off expense paid	0.8	0.3
Interest paid	2.6	1.5
Income tax paid	2.0	1.7
Underlying cashflow before tax & interest:	11.2	9.1
Conversion	99.6%	103.7%

- Operating cash flow +10.0% in H1 FY24 (vs PCP)
- Strong working capital management
- Property, plant & equipment spend in-line with annual capex program
- Cash component for acquisition consideration of \$6.3M

DIVIDEND

Interim dividend reinstated, supported by strong cash flow

	FY24 interim dividend	
Dividend	1.0 cps	
Payout ratio on reported NPAT	54.9%	
Franking	100%	
Record date	5 March 2024	
Payment date	3 April 2024	

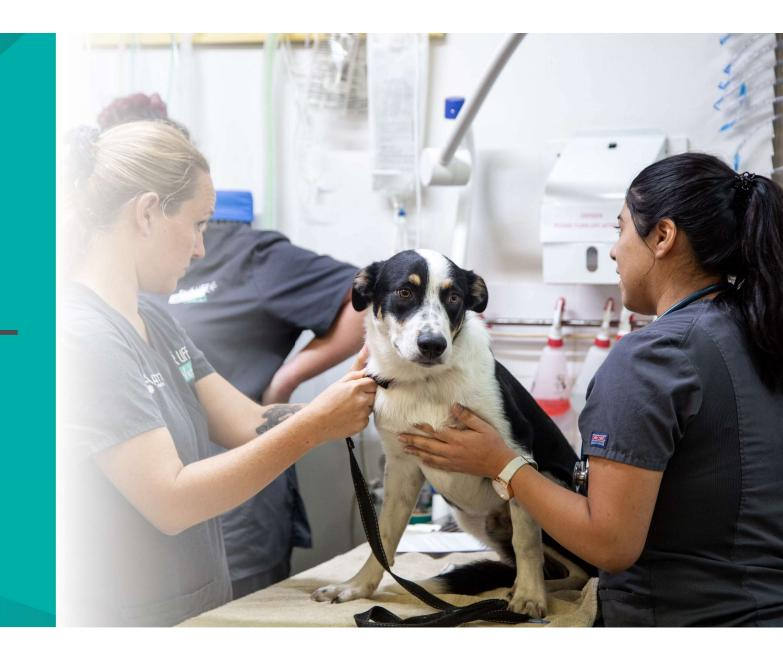
- Board declares an interim dividend of 1.0 cps, fully franked, payable on 3 April 2024
- Supported by ongoing strong cash generation and slower pace of acquisition program
- Dividend reinvestment plan in place
 - Last day to elect to participate in DRP: 6 March 2024
 - DRP pricing period: 5 day AHX VWAP between 13 March 2024 and 19 March 2024





Outlook





OUTLOOK

LOOKING AHEAD IN FY24

- Revenue opportunities remain strong as demand for non-discretionary veterinary services remains resilient and growing in rural and regional locations
- Primary focus for H2 FY24 to extract further earnings and free cash flow from existing clinic portfolio
 - \$2.6M annualised cost savings in FY24 from redundancy & restructuring program already executed
 - Move to vet-supported clinic management model delivering encouraging results
 - Further cost savings continue to be realised across various clinic locations + business support network
 - Leveraging of synergies from integration of acquisitions
- While acquisitions continue to be a strategic focus for Apiam, no further acquisitions are expected to be completed in FY24



Delivering leading market position for regional animal healthcare



Questions





Disclaimer

DISCLAIMER

The information presented to you by Apiam Animal Health Limited ACN 604 961 024 (**Company**) in this presentation and any related documents (together, **Materials**) has been prepared for information purposes only and is not an offer or invitation to acquire or dispose of shares in the Company, nor shall it be relied on in connection with any investment decision.

NO FINANCIAL ADVICE

The information contained in the Materials has been prepared without taking into account the investment objectives, financial situation or particular needs of any particular person. Nothing in the Materials constitutes as financial advice. Before making any investment decision, you should consider, with or without the assistance of a financial advisor, whether an investment is appropriate in light of your particular investment needs, objective and financial circumstances.

NO LIABILITY

The Company has prepared the Materials based on information available to it at the time of preparation, from sources believed to be reliable and subject to the qualifications in the Materials. To the maximum extent permitted by law, the Company, its related bodies corporate and their respective officers, employees, representatives, agents or advisers accept no responsibility or liability for the contents of the Materials. No representation or warranty, express or implied, is made as to the fairness, accuracy, adequacy, validity, correctness or completeness of the information, opinions and conclusions contained in the Materials.

PAST PERFORMANCE

Past performance information contained in the Materials is given for illustration purposes only and should not be relied upon as (and is not) an indication of future performance. Actual results could differ materially from those referred to in the Materials.

FORWARD LOOKING STATEMENTS

The Materials contain certain 'forward looking statements'. These statements involve known and unknown risks, uncertainties, assumptions and other important factors that could cause the actual results, performance or achievement of the Company to be materially different from future results, performance or achievements expressed or implied by those statements.

These statements reflect views only as of the date of the Materials. The actual results of the Company may differ materially from the anticipated results, performance or achievement expressed, projected or implied by these forward looking statements. Subject to any obligations under the Corporations Act, the Company disclaims any obligation to disseminate any updates or revision to any forward looking statement to reflect any change in expectations in relation to those statements or any change in circumstances, events or conditions on which any of those statements are based.

While the Company believes that the expectations reflected in the forward looking statements in the Materials are reasonable, neither the Company nor any other person gives any representation, assurance or guarantee that the occurrence of the events expressed or implied in any forward looking statements in the Materials will actually occur and you are cautioned not to place undue reliance on any forward looking statements.

Board Authorisation

This announcement was authorised by the Board of Directors of Apiam Animal Health Limited