

Full Year 2023 Results Investor Presentation

ASX:TAL www.talius.com.au

The Next-Gen Aged Care Technology

Date: February 2024



Disclaimer

IMPORTANT NOTICE

This presentation has been prepared by the management of Talius Group Limited (the 'Company') in connection with meetings with private and institutional investors, and not as specific advice to any particular party or person and without taking into account the objectives, financial situation or needs of any particular party or person. The information is based on publicly available information, internally developed data and other sources. Where any opinion is expressed in this presentation, it is based on the assumptions and limitations mentioned herein and is an expression of present opinion only. No warranties or representations can be made as to the origin, validity, accuracy, completeness, currency or reliability of the information. This presentation does not constitute financial product or investment advice (nor tax, accounting or legal advice) nor is it a recommendation to acquire shares or take any position in the Company. Before making an investment decision, any prospective investor should consider the appropriateness of the content of this presentation having regard their own objectives, financial situation and needs and seek appropriate advice, including financial, legal and taxation appropriate to their jurisdiction.

DISCLAIMER

The Company disclaims and excludes all liability (to the extent permitted by law) for losses, claims, damages, demands, costs and expenses of whatever nature arising in any way out of or in connection with the information, its accuracy, completeness or by reason of reliance by any person on any of it. No representation or warranty, express or implied is made as to the currency, accuracy reliability or completeness of information in this presentation and each of the Company and its respective advisers, affiliates, related bodies corporate, directors, officers, employees and agents excludes and disclaims all liability, including without limitation for negligence or for any expenses, losses, damages or costs incurred by a party as a result of the information in this presentation being inaccurate or incomplete in any way for any reason, whether by negligence or otherwise.

This presentation has been prepared for release in Australia and may not be released to US wire services or distributed in the United States. The distribution of this presentation in the US and elsewhere outside of Australia may be restricted by laws governing those jurisdictions. Persons who come into possession of this presentation should observe any such restrictions as any noncompliance could contravene applicable securities laws. Statements made in this presentation are made only as at the date of this Presentation. The information in this presentation remains subject to change without notice.

Some of the images contained in this presentation are illustrative only and not necessarily those of the Company.

Any conclusions or findings that may be drawn from the contents of this overview of the FY23 Financial Results remains subject to the contents of the Company's audited 2023 Financial Report and the contents of that Report shall prevail in the event of any inconsistency between it and this Presentation.

FORWARD LOOKING STATEMENTS

The documents provided contain statements related to our future business and financial performance and future events or developments involving the Company that may constitute forward-looking statements. These statements may be identified by words such as "expects," "looks forward to," "anticipates," "intends," "plans," "believes," "seeks," "estimates," "will," "project" or words of similar meaning. We may also make forward-looking statements in other reports, in presentations, in material delivered to shareholders and in press releases. In addition, Company representatives may from time to time make oral forward-looking statements. Such statements are based on the current expectations and certain assumptions of the Company's management, and are, therefore, subject to certain risks and uncertainties. A variety of factors, many of which are beyond the Company's control, affect the Company's operations, performance, business strategy and results and could cause the actual results, performance or achievements of the Company to be materially different from any future results, performance or achievements that may be expressed or implied by such forward-looking statements or anticipated on the basis of historical trends. Due to rounding, numbers presented throughout this and other documents may not add up precisely to the totals provided and percentages may not precisely reflect the absolute figures. The documents provided in this presentation include supplemental financial measures that are or may be non-GAAP financial measures.



Company Overview

Mission and Purpose

To improve the quality of life, later in life.

Utilising IoT sensor technology to provide remote enabled safety and healthcare data to the health and aged care and disability sectors.

Talius Smart Care Platform

Data analytics platform that combines best on market smart sensors with Al machine learning (powered by CSIRO) that delivers mission critical actions to prevent incidents, improve care outcomes, and strengthens compliance.

Business model

B2B and B2B2C with multiple distribution channels earning revenue from upfront hardware sales of IoT sensors that onboard subscribers to our Talius Platform that earns software as a service (SaaS) recurring revenue.

Our Aged and Disability Sector Verticals



Home Care

Ageing in Place Telehealth



Retirement Villages

Emergency Response
Remote Patient Monitoring



Residential Aged
Care Facilities

Nurse Call
Resident Monitoring



Hospital in the Home

Emergency Response Remote Patient Monitoring

Business Highlights

+**72%** on FY22

FY23 Revenue \$ 12.2 Million

Hardware & software sales

Subscriptions

Over 30,000

Subscriptions on Talius platform and growing

A further 12,000+ pending subscriptions to come from sold but uncommissioned PERs units

Transformative period

FY24 Foundations Laid

Strong sales pipeline and contracted subscriptions coming online

People, systems and capital all in place for scale

+61% On Dec 22 ARR

FY23 ARR \$ 1.9 Million

Annualised recurring revenue and growing



FY23 RESULTS

FY23 Key Achievements



Continuing improvement in financial performance, cashflows and stronger balance sheet, with focus on path to profitability



Delivery on major contracts with Chubb / VitalCall and Keyton Retirement Living Business



Strengthened internal resources with key appointments to drive next phase of growth



Reaching over 29,000 subscriptions on the Talius Smart Care Platform



Material investment in Residential Aged Care vertical, including staff so to be ready for scale



Continued investment and enhancement of Talius Smart Care Platform

Key Metrics

Continuing strong growth in all key metrics

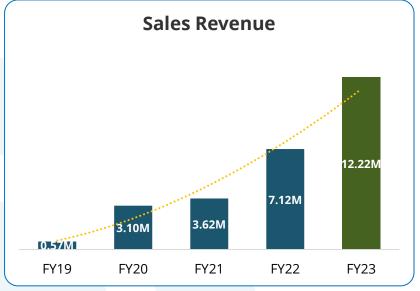


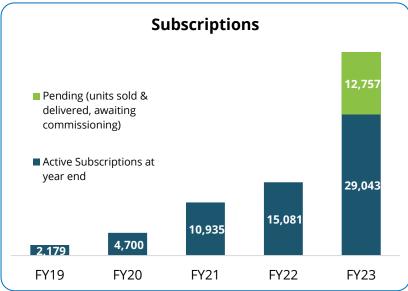
68% compound annual growth in subscriptions.

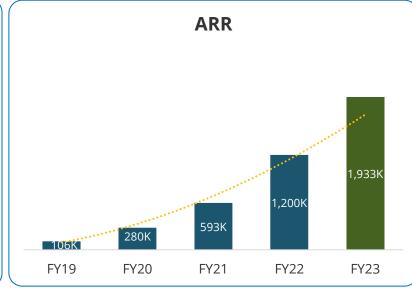


79% compound annual ARR growth.



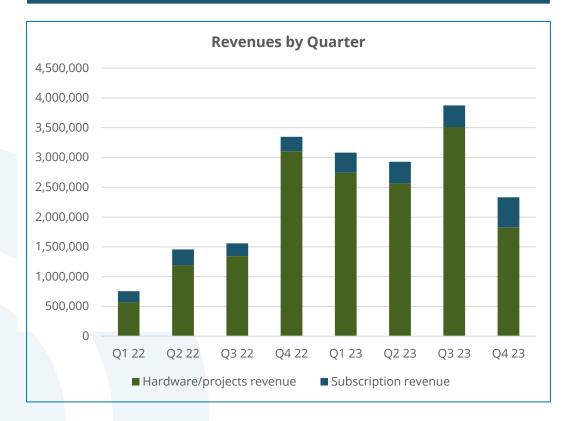




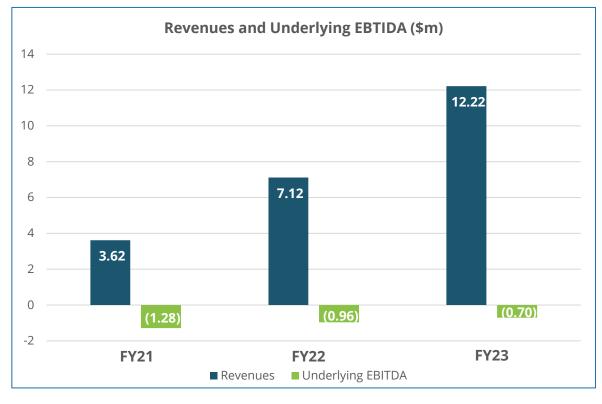


Revenue and Operating Cashflow Growth

- Step change in revenues over the last 5 quarters reflecting ongoing product demand;
- Strong hardware sales on the back of major orders from Chubb/Vitalcall and Keyton Retirement;
- Modest slowdown in Q4 23 as projects completed;
- Subscription revenues growing strongly as hardware is progressively rolled out by clients;
- Substantial number (~12,700) pending subscriptions from sold hardware units still to be commissioned will boost subscription revenues further.



- EBITDA losses continue to narrow;
- FY23 higher cost profile arising from:
 - Strategic decision to take lower hardware margins on major contracts to secure ongoing subscriptions;
 - o Increased investment in our RAC division to position for future segment growth;
 - o Expanded marketing and business development activity;
 - o Investments in operational capability across the business with current cost structure capable of servicing a much larger revenue base.



FY23 Key Financials

	FY23 \$'000	FY22 \$'000
Revenue – Hardware & Projects	10,652	6,213
Revenue – Recurring	1,565	906
Total Sales Revenue	12,217	7,119
Total Income	12,439	7,196
Underlying EBITDA *	(703)	(958)
Underlying NPAT *	(870)	(1,077)
Non-Operating Items	(471)	(546)
Statutory loss after tax	(1,341)	(1,623)
ARR (\$000's)	1,933	1,200
Subscriptions (000's)	29.0	15.1

Underlying profit measures have not been audited.

FY23 Highlights

- 72% increase on pcp revenues to \$12.2M.
- Recurring software revenues continuing to demonstrate strong growth in line with increasing subscriber base
- Annualised recurring revenue (ARR) of \$1.9M, representing a 61% increase on December 2022.
- Subscriptions grew to over 29,000
- ~ 12,700 Talius PERs products, sold and delivered, but not yet installed at customer sites to provide further material increases to both subscription numbers and recurring subscription revenues.

^{*} Underlying EBITDA and loss before tax reflects statutory profit as adjusted to reflect the Directors' assessment of the result for the ongoing business activities of Talius, in accordance with AICD principles of recording underlying earnings. Refer to Appendix A for more information.

FY23 FINANCIALS



INCOME STATEMENT

	FY23	FY22
Revenue	12,217,250	7,119,663
Other income	222,194	77,470
Cost of sales	(8,874,909)	(4,807,362)
Amortisation & depreciation	(131,722)	(136,610)
Consulting fees	(465,760)	(373,468)
Employee benefits expenses	(2,783,273)	(2,171,715)
Marketing expenses	(229,715)	(119,244)
Property expenses	(8,253)	(11,595)
Finance costs	(38,344)	(32,524)
Share based payments	(377,179)	(316,326)
Impairment of receivables	9,080	(76,774)
Impairment of inventories	90,715	(180,000)
Gain/(loss) on foreign exchange	(100,869)	85,354
Other expenses	(870,617)	(680,004)
Loss Before Tax	(1,341,402)	(1,623,135)
Income tax	-	-
Loss After Tax	(1,341,402)	(1,623,135)

- 72% increase on FY22 revenues on the back of major projects and further market penetration.
- Recurring software revenues continuing to grow strongly in line with increasing subscriber base.
- Increases in employee and consultant costs driven by investment in key positions for future growth.
- Ongoing investment in market and sales channel development.
- Consistent and stable overhead cost base.

BALANCE SHEET

	FY23	FY22
ASSETS		
Cash and cash equivalents	1,910,469	825,813
Trade and other receivables	927,085	1,456,755
Inventories	2,359,449	4,282,096
Other current assets	240,557	234,801
Current Assets	5,437,560	6,799,465
Plant and equipment	71.014	12 110
Plant and equipment Software/intangible assets	71,014	42,418 14,560
Right-of-use assets	205,088	
Non-Current Assets	136,126 412,228	207,493 264,471
Non-Current Assets	412,226	204,471
LIABILITIES		
Trade and other payables	498,612	2,809,487
Contract liabilities	28,539	304,413
Borrowings	39,380	-
Short-term provisions	106,275	70,607
Lease liabilities	86,411	69,396
Current Liabilities	759,217	3,253,903
	700,211	, cc,
Lease liabilities	90,443	179,432
Non-Current Liabilities	90,443	179,432
NET ASSETS	5,000,128	3,630,601
EQUITY	20 174 207	17 752 222
Share capital	20,174,887	17,753,233
Share based payment reserve Accumulated losses	599,994	1,212,144
Accumulated losses	(15,774,753)	(15,334,776)
TOTAL EQUITY	5,000,128	3,630,601
		.,,

- Strong cash and working capital position on the back of a \$2.5M capital placement.
- Reduced cash lockup in inventory balances.
- Low levels of CAPEX with internal platform development recognised in the income statement as incurred.
- Material reduction in payables through Q4 23.
- No significant borrowings.
- Share capital increased through \$2.5M capital placement.
- Share based payment reserve decreased as legacy options expired and were transferred to accumulated losses.

CASH FLOW

	FY23	FY22
Receipts from customers ARIIA grant & R&D tax incentive Payments to suppliers & employees Net finance costs	12,792,609 314,362 (13,980,286) (38,161)	7,041,112 - (9,290,481) (32,287)
Cashflow from operating activities	(911,476)	(2,281,656)
Payments for plant & equipment Payments for intangible assets	(51,713) (134,016)	(36,029) (15,600)
Cashflow from investing activities	(185,729)	(51,629)
Issue of shares Share issue costs Lease and other principal payments	2,500,000 (158,750) (159,389)	1,500,000 (26,700) (62,092)
Cashflow from financing activities	2,181,861	1,411,208
Net cashflows	1,084,656	(922,077
Opening cash at start of the year	825,813	1,747,890
Cash at the end of the period	1,910,469	825,813

- Increasing customer receipts reflecting the strong growth in sales.
- Increase in supplier payments attributable to inventory purchases, investments in staff and payable reductions.
- \$150k received from the ARIIA grant as Talius continues to engage with government and major industry operators.
- \$2.5M share capital placement (before costs) completed to provide reserves for future growth.

Outlook for next 12 months

Growth Pillars

Increasing market share by winning PERs upgrade and further penetration into RAC facilities

Expansion of Talius Platform offering from Saas into Platform as a Service (PaaS)

Entry into new commercial pathways of healthcare and remote patient monitoring

International expansion: Focus on NZ and ASEAN

Outlook

Industry tailwinds - 3G shutdown and continuing to solve the Big 5 challenges in Aged Care

Strong sales pipeline and roadmap for growth

Material Subscription growth based on project roll outs and new contract wins

Expanding Talius' enterprise grade products into the HomeCare market



Talius' differentiator

Talius™ Smart Care Platform

Identifying the Problem

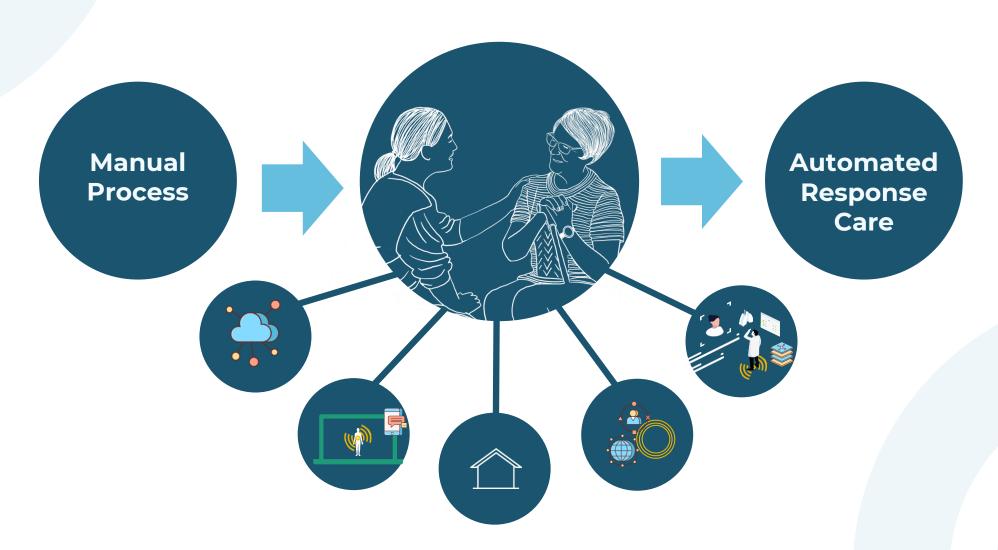
Manual processes are literally killing the aged sector



- Inefficient and repetitive
- Too slow for meaningful intervention
- Poor data capture
- Disruptive, undignified and embarrassing
- Don't include family
- Low-value, high cost

Addressing the Problem

By using technology to shift



AWARENESS

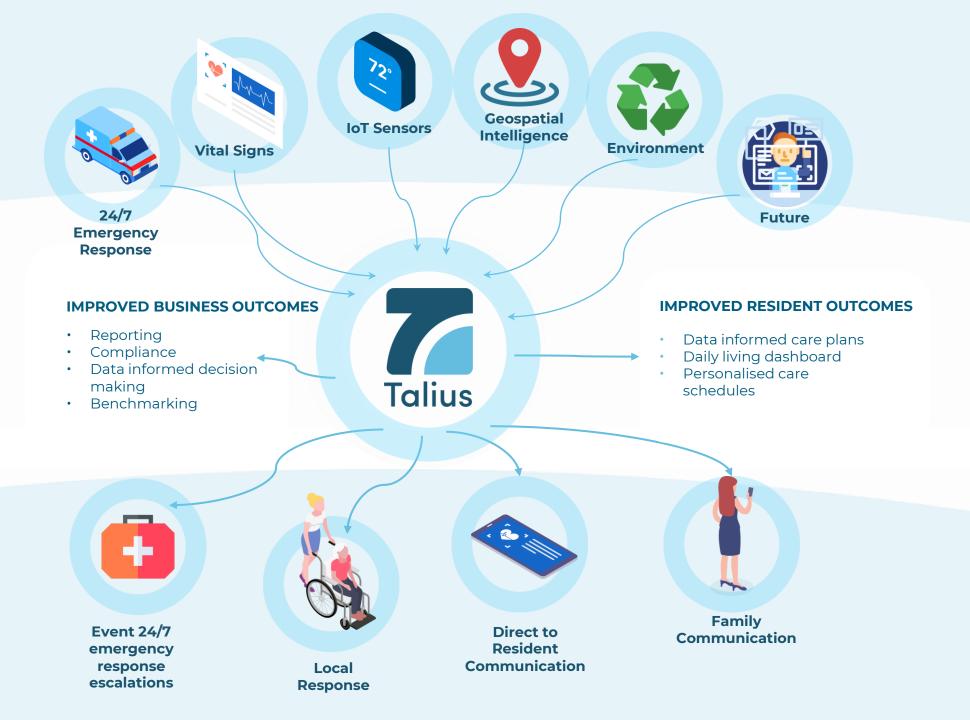
It starts by using technology to shift spot-check care to sense-respond care...

ANALYSIS

The data is captured within Talius – an agnostic AI engine that links in with existing systems and technology. Talius provides oversight in simple dashboards to improve outcomes.

ACTION

Talius uses advanced predictive interpretation to automatically detect anomalies and complete proportional actions.



The Challenges We Solve

Aged Care providers are dealing with these five issues.

The Talius Smart Care Platform solves these.











Better Compliance

- Key personnel risk
- ACQSC Assessment Failures
- Avoid reputation damage
- AN-ACC Reforms around care minutes and star ratings

Staff Engagement

- · Maximising utilisation
- Removing unnecessary repetition
- Reducing churn and the hiring costs

Communication with Families

- Receiving information on their own terms – what, when, and how
- · Providing peace of mind
- Easily identifying promoters and detractors
- · Alleviating their stress

Resident Autonomy

- Resolving spot-check issues
- Moving towards data informed management
- Creating dignified and supported environments
- Changing negative perceptions

Commercial Viability

- Maintaining 92%+ occupancy
- Maintaining a competitive advantage
- Recurring revenue streams not linked to resident fees

The Age Care Evolution will be a Revolution

HORIZON



HORIZON



HORIZON

Manual Processes

- Staff Rounding
- Note Taking
- · Shift handovers

Sense-respond Care

- Use of sensors and analyse data to respond in right way at the right time
- Fridges, Meal trays, Laundry Temperature Monitoring
- Medication alerts

Predictive Care

 Using data to predict incidents before they happen

Key Information

- APAC footprint.
- B2B2C business model with multiple distribution channels.



Trusted by some of APAC's biggest providers.



















Key partner agreements with the most respected names.























Corporate Information

ASX code	TAL	
Share price	0.9 cents	
Market cap	\$23.2m	
Shares on issue	2.576b	
52-week trading (low/high)	0.7c to 1.4c	
Shares held by Top 20	by Top 20 50%	
Cash (31 Dec 2023)	\$1.91m	

Investor Enquiries

investors@talius.com.au

Business Address

Unit 2/17 Cairns Street

Loganholme, Brisbane QLD 4129

Appendix A – Details on Non-Operating Items

ADJUSTMENT	DESCRIPTION
Share based payments	Talius has provided performance rights to employees, directors and certain key consultants in order to attract, retain and incentivise these individuals.
	This investment in the Talius team is designed to strengthen all areas of the business and sets a platform for expected future growth, especially given the tight labour market conditions in the sector.
	Talius expects to issue further performance rights moving forward, but has classified these amounts as non-operating in order to better demonstrate the cash profit/loss for the respective reporting periods.
Amortisation of acquisition related intangibles assets	As part of the acquisition of HomeStay Care International Pty Ltd, certain intangible assets were recognised. These assets were amortised in full during FY22, and no further amortisation expenses in relation to these assets will be charged in future reporting periods.
	In December 2023, Talius completed a client acquisition transaction with eHomecare. These assets will be amortised over a 3 year period.
	Amortisation relating to these assets was \$3,742 in FY23 and \$50,260 for FY22.
Impairment of inventory	As part of the acquisition of HomeStay Care International Pty Ltd, Talius acquired a range of legacy 3G devices in the inventory stores.
	With the impending 3G shutdown in Australia, Talius impaired a total of \$180,000 in FY22, representing the estimated unrecoverable value of these devices.
	During FY23, Talius was able to salvage key components from these devices for future use, resulting in a partial impairment reversal of \$90,715.
	Talius has not purchased any 3G devices subsequent to the acquisition of HomeStay Care International Pty Ltd.

Appendix B – Aged Care Market Information

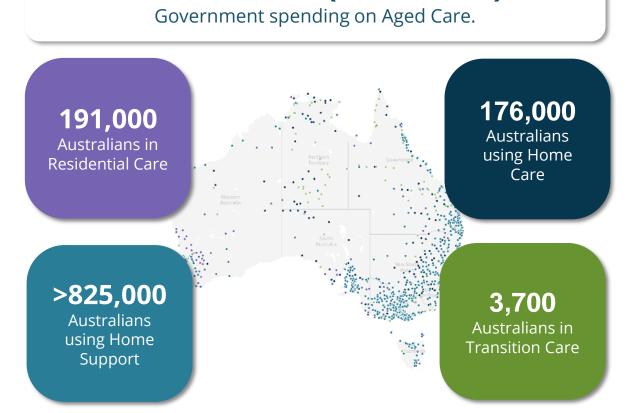
Australian Aged Care Industry - Today

Industry distribution 3,300+ Aged Care providers Care delivered through approx. 9,500 services

Private providers

Charitable providers

State/local governments



\$23.6 billion (2020-2021)

Source: https://www.gen-agedcaredata.gov.au/

Australian Aged Care Industry – Talius' potential market



Available Funding

3,300 registered aged care providers

\$50+ billion in funding



Market Breakdown



Talius' product suite works across the entire aged care and disability sector.



annually 4.4m customers²

Retirement 2,200 villages

184,000 customers

Nursing Home \$14.3b³
in funding
annually
300,000 customers

Total Addressable Market



The total addressable market
Talius has access to includes
significant ongoing investment in
hardware, software and annual
recurring revenue through
subscriptions.



Investment



Hardware, software and ARR



Subscriptions



Total number of subscriptions

^{1 2022–23} Portfolio Budget Statement (PBS) for Social Services

² https://www.abs.gov.au/statistics/health/disability/disability-ageing-and-carers-australia-summary-findings/latest-release

³ https://www.gen-agedcaredata.gov.au/

⁴ https://www.health.gov.au/resources/publications/a-new-program-for-in-home-aged-care-discussion-paper

Australian Aged Care Industry – Tomorrow's revenue drivers

Ageing population

7.2% pa growth rate

Those over 85 years are projected to increase from 500,000 or 2.0% of the population in 2018 to 1.5m or 3.7% of the population by 2058. This implies a growth rate in the medium term of 7.2% pa.



Workforce shortage

Workforce shortage is driving the industry to find tech solutions to create a smarter and safer support system for older people with a growing level of complex health needs including a continuing rise in people living with dementia.



3G network shutdown (June 2024)

~300,000 systems

to be replaced in the next 6 months, approximately 500+ per day starting now.



Significant legislative reform



A new aged care Act as a result of the Royal Commission into Quality and Safety including new aged care standards, new funding models for home care and residential care, and more compliance requirements.